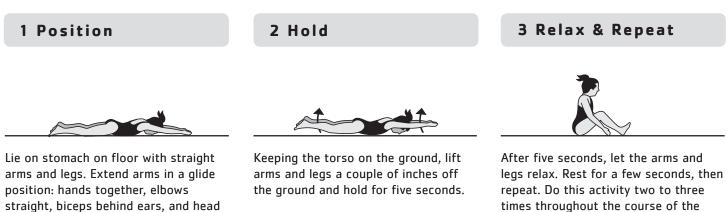
Developing Good Technique

Home activities help develop good form or build stamina in a particular skill. When the skill has been mastered on land, it becomes easier to perform in the water.

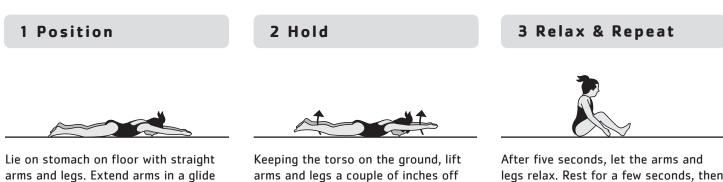


Home activities should be performed under adult supervision.

FRONT GLIDE / BODY POSITION

Developing Good Technique

Home activities help develop good form or build stamina in a particular skill. When the skill has been mastered on land, it becomes easier to perform in the water.



the ground and hold for five seconds.

After five seconds, let the arms and legs relax. Rest for a few seconds, then repeat. Do this activity two to three times throughout the course of the swim lessons session.

position: hands together, elbows

down.

straight, biceps behind ears, and head

YMCA Swim Lessons

Home Activities

swim lessons session.

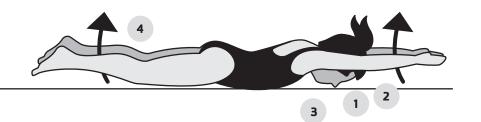
the

down.

Helpful Tips

During the activity, pay attention to the following:

- 1 Are biceps behind ears?
- 2 Are elbows straight?
- 3 Is head down?
- 4 Are legs straight?



FRONT GLIDE / BODY POSITION

Home Activities

Helpful Tips

During the activity, pay attention to the following:

- 1 Are biceps behind ears?
- 2 Are elbows straight?
- 3 Is head down?
- 4 Are legs straight?

